

# How are we doing in Wales?

Public Engagement Survey on Health and Wellbeing during Coronavirus Measures

Regional breakdown of survey findings and Week 8 (25<sup>th</sup> to 31<sup>st</sup> May 2020) routine data

World Health Organization Collaborating Centre on Investment for Health and Wellbeing, Public Health Wales



### Background

Public Health Wales are conducting a public engagement telephone survey to ask members of the public in Wales how coronavirus and related control measures are affecting their health and wellbeing.

The information collected from **500 or more randomly selected individuals** provides the basis of the results presented in each **weekly report**.

The survey aims to provide data representative of the Welsh population and data are adjusted to represent the Welsh population by age, sex and deprivation.

In some weeks, new questions are added and others removed, depending on emerging issues at that time.

A sample of individuals from each week's surveys are also followed up with a second call which explores some different aspects of the pandemic.

This week's report contains some routine measures seen in previous reports alongside some new questions using the follow up data. These data were collected between the dates of 21<sup>st</sup> April and 29<sup>th</sup> May.

This week we have also combined all weekly survey data to examine differences and similarities between the health board regions in Wales. Whilst we have presented results corrected for differences in age and sex between regions, inferences about any differences between health boards should be drawn with caution due to sample sizes. We have provided some measures of statistical significance to inform interpretation.

We thank the people of Wales for giving us their valuable time to support this work.





### Key findings from the surveys

Over 4,000 Welsh residents have participated in the survey to date and around 2,000 have completed a follow up survey.

### Analyses of survey data by health board show...

The views and experiences of coronavirus and the restrictions are largely similar across Wales, with no difference in impacts on mental wellbeing across health boards. The proportion of participants that think they have had coronavirus ranges from 8% in Powys to 15% in Cwm Taf Morgannwg. Confidence in the NHS and positive attitudes towards Welsh Government and the police are high across all areas, and highest in Hywel Dda.

### Analyses of follow up survey data show...

27%

of people have had a scheduled medical appointment or procedure cancelled due to coronavirus. 12%

of people have not attempted to get medical attention such as visiting a GP or going to A&E when they normally would have done. 87%

of people think stronger relationships between people in communities will be a positive longer term impact of coronavirus.



## Key findings from this week

596 Welsh residents aged 18 years and over were interviewed in week 8 of the survey (25<sup>th</sup> to 31<sup>st</sup> May).

### **75**%

of people think the restrictions in place to manage coronavirus are about right, up from last week.

### **50%**

of people think that shops should reopen within the next 3 weeks, up from last week.

### **56**%

of people think that non-essential workers should be able to return to work within the next three weeks, up from last week.

### **44**%

of people think that, as restrictions are lifted, people should be made to wear face masks in public places, down from last week.

### 40%

of people left their home every day in the last week, while 14% did not leave their home at all. **52**%

of people have been worrying 'a lot' about losing someone they love to coronavirus, down from last week.



Data from follow up surveys, adjusted to national demographics.

#### During the coronavirus restrictions, have you...





## Potential benefits of coronavirus restrictions

Data from follow up surveys, adjusted to national demographics.

# Do you think the coronavirus situation will have any of the following positive long term impacts?

|  | Yes |
|--|-----|
| Stronger relationships between people in communities       | 87% |
| People keeping in touch more with their family and friends | 88% |
| People having a better work life balance                   | 64% |
| Less travel resulting in less pollution                    | 64% |
|  |     |



### Week 8 survey data - About coronavirus

Data from week 8 main survey, adjusted to national demographics.

| Do you think you have or have had   | Yes        | 12%        |
|---|------------|------------|
| coronavirus?  | Don't know | 7%         |
|   | Not at all | 1 90/      |
| low worried are you that you could get<br>coronavirus?  | A little   | 18%<br>30% |
| Excludes those answering 'yes' to having had<br>coronavirus   | Moderately | 31%        |
|   | Very       | 21%        |
|   | Yes        |            |
| las someone close to you like a family<br>nember or friend become seriously ill*<br>with coronavirus? | Tes        | 10%        |

\*hospitalised or died



# How well are we handling coronavirus?

| Do you think the restrictions in place to manage coronavirus are                          |   | Strongly | Agree | Neither<br>agree nor | Disagree | Strongly |
|---|---|----------|-------|----------------------|----------|----------|
| Too little 13%  |   | agree    |       | disagree             |          | disagree |
| About right 75%<br>Too much 12%   | I think that <b>Welsh Government</b> is responding to the problems caused by coronavirus well                               | 19%      | 53%   | 11%                  | 13%      | 4%       |
| I would prefer to stay in lockdown<br>until there is no chance of<br>catching coronavirus | I am confident that the <b>NHS</b> would be able<br>to adequately care for me if I became<br>seriously ill with coronavirus | 36%      | 50%   | 6%                   | 7%       | 1%       |
| Agree 50%<br>Disagree 36%   | I trust the <b>police</b> to use their powers to restrict people's movement sensibly  | 22%      | 51%   | 8%                   | 14%      | 4%       |
| Undecided 14%   |   |          |       |                      |          |          |



### Next stages in recovery?

#### Which of the following do you find acceptable?

|  | Yes | No  | Unsure |
|--|-----|-----|--------|
| Using a government tracking app that<br>alerts you if you have been near someone<br>that has coronavirus | 73% | 15% | 12%    |
| People that deliberately disobey social distancing measures being fined                                  | 87% | 8%  | 5%     |
| Infection levels going up a little as a result of some restrictions being removed                        | 54% | 33% | 12%    |

As the current restrictions are lifted, which measures do you think should be put in place to protect people?

|   | Yes | No  | Unsure |  |
|---|-----|-----|--------|--|
| People should be made to maintain social distancing when outside                      | 94% | 3%  | 3%     |  |
| People who leave their homes should be regularly tested to see if they have the virus | 63% | 24% | 13%    |  |



### Next stages in recovery?

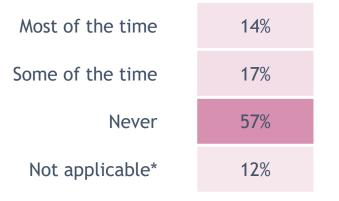
#### When do you think the following changes should happen\*?

|  | Within the next 3 weeks |      | In more | e than 3 w | veeks       |        |
|--|-------------------------|------|---------|------------|-------------|--------|
|  | All                     | Male | Female  | All        | Male        | Female |
| Schools should re-open   | 19%                     | 26%  | 13%     | 81%        | 74%         | 87%    |
| Shops should re-open   | 50%                     | 56%  | 44%     | 50%        | 44%         | 56%    |
| Restaurants, pubs and bars should re-open  | 15%                     | 19%  | 11%     | 85%        | 81%         | 89%    |
| Non-essential workers should be able to return to work   | 56%                     | 61%  | 52%     | 44%        | 39%         | 48%    |
| People should be allowed to use public spaces like parks and beaches freely if social distancing is maintained | 67%                     | 72%  | 62%     | 33%        | 28%         | 38%    |
| Major events like sports & concerts should be able to run  | 5%                      | 7%   | 4%      | 95%        | 93%         | 96%    |
| Social distancing should be ended  | 10%                     | 11%  | 9%      | 90%        | <b>89</b> % | 91%    |

\*Data collected 25<sup>th</sup>-31<sup>st</sup> May



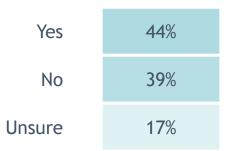
Currently, when you go out, do you wear a face mask...



\* do not go out

As the current restrictions are lifted, which measures do you think should be put in place to protect people?

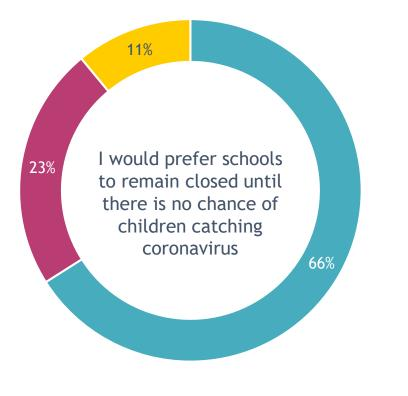
People should be made to wear face masks in public places



Week 8 (25<sup>th</sup> to 31<sup>st</sup> May 2020) 11







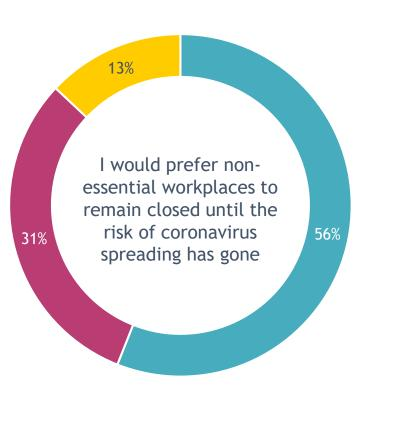
Agree Disagree Undecided

To make it safe for schools to re-open, which of these measures would you support?

|   | Yes | No  | Unsure |
|---|-----|-----|--------|
| Children having to wear face masks whilst<br>at school                            | 30% | 58% | 12%    |
| Children having their temperature taken when they arrive at school                | 84% | 10% | 6%     |
| Children going to school on fewer days to keep pupil numbers low                  | 78% | 12% | 10%    |
| Return to school being just for primary schools, at least for the first few weeks | 42% | 46% | 12%    |



### Workplaces



Agree Disagree Undecided

To make it safe for people to return to work, which of these measures would you support?

|   | Yes | No  | Unsure |
|---|-----|-----|--------|
| People having to wear face masks when working indoors in shared spaces        | 72% | 17% | 12%    |
| Social distancing measures being required in all workplaces                   | 92% | 4%  | 4%     |
| People being required to have their temperature taken at work                 | 86% | 12% | 3%     |
| Testing for the virus being easily available to anyone feeling unwell at work | 97% | 2%  | 1%     |
| Altering people's hours of work to reduce                                     |     |     |        |
| the number of people working at any one time (e.g. working in shifts)         | 87% | 8%  | 5%     |

Week 8 (25<sup>th</sup> to 31<sup>st</sup> May 2020) 13



Public transport

#### As the current restrictions are lifted, which measures do you think should be put in place to protect people?

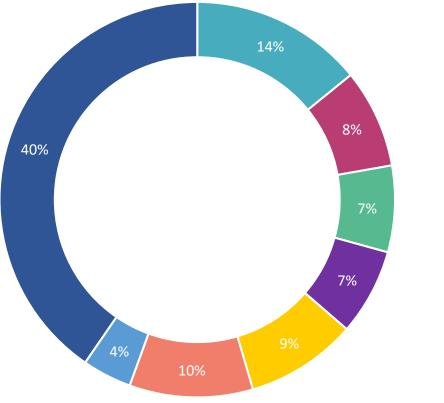
|   | Yes | No  | Unsure |
|---|-----|-----|--------|
| People on public transport should be made to wear face masks                      | 88% | 8%  | 4%     |
| Public transport providers should ensure there are safe spaces between passengers | 91% | 5%  | 5%     |
| People should not share cars with people they do not live with                    | 70% | 20% | 10%    |

#### Opening shops

|   | Yes         | No  | Unsure |
|---|-------------|-----|--------|
| People working in shops should wear face masks or visors            | 79%         | 13% | 8%     |
| Shops should be required to put social distancing measures in place | <b>97</b> % | 1%  | 1%     |



## In the past 7 days, on how many days have you left your home?





Are you currently self-isolating due to yourself or someone else in your household having symptoms or being in a high risk group?

| Yes | 30% |
|-----|-----|
|     |     |



### Over the past week, how much have the following been worrying you?

|   | Not at all  | A little | A lot |
|---|-------------|----------|-------|
| Losing someone you love to the virus            | 20%         | 28%      | 52%   |
| The wellbeing of your children*~                | <b>19</b> % | 33%      | 48%   |
| Your children's education*~                     | <b>19</b> % | 32%      | 48%   |
| A health condition not related to coronavirus   | 65%         | 23%      | 12%   |
| Losing your job or not being able to find one#~ | <b>67</b> % | 18%      | 15%   |
| Work, even if your job is secure#~              | 54%         | 30%      | 15%   |
| Your finances                                   | 64%         | 20%      | 16%   |

As a result of coronavirus, have you or anyone in your household...

|  | Yes |
|--|-----|
| Been suspended from work on lower or no pay (e.g. furloughed)                    | 27% |
| Had their income considerably reduced through getting less work or reduced hours | 12% |
| Experienced any other financial impact on the household due to coronavirus       | 7%  |



| Feeling healthy |   | 0-3    | 4-6      | 7-10        |
|-----------------|---|--------|----------|-------------|
|                 | How healthy do you feel today?<br>0 = Very unhealthy; 10 = Very healthy                   | 7%     | 25%      | 68%         |
| Feeling happy   |   | 0-3    | 4-6      | 7-10        |
|                 | How happy do you feel today?<br>0 = Not at all happy; 10 = Completely happy               | 5%     | 28%      | <b>67</b> % |
| Feeling anxious |   | 0-3    | 4-6      | 7-10        |
|                 | How anxious do you feel today?<br>0 = Not at all anxious; 10 = Completely anxious         | 47%    | 28%      | 25%         |
| Exercise        |   | 0 days | 1-4 days | 5+ days     |
|                 | On how many days in the last week did you do at least 30 minutes exercise (enough to make | 23%    | 30%      | 47%         |
|                 | you out of breath)?   |        |          |             |



### How are we feeling?



Over the past week, how much have the following been worrying you?

| Your mental health and wellbeing Not at all | 51% |  |
|---|-----|--|
| A little                                    | 33% |  |
| A lot                                       | 16% |  |



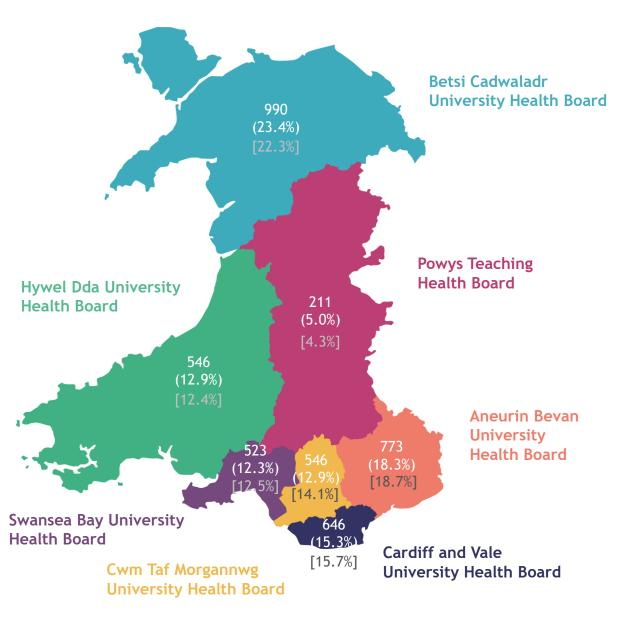
## Analysis by health board

| The survey   |  |  |  |  |
|--------------|--|--|--|--|
| The survey   | A national telephone survey conducted with adults (>18 years old) currently resident in Wales.   |  |  |  |
|              | Data collection began at the beginning of April 2020 and is ongoing.   |  |  |  |
|              | So far, over 4,000 people have told us about how the virus and the lockdown is impacting them.   |  |  |  |
| Our analyses | These analyses consider how experiences of coronavirus may be different for people living in different pa<br>of Wales. Here we have used local health board (LHB) areas to consider any regional variations. However,<br>is important to note that so far the survey has only sampled just over 200 people from Powys. Whilst this<br>proportional to the overall population distribution of Wales (see below), it increases the likelihood that<br>differences between this and other areas may not be statistically significant. Further, there may be other<br>differences between the LHBs that are not controlled for here and may impact findings (e.g. the higher<br>prevalence of chronic health conditions in Hywel Dda, or a greater proportion of people living alone in<br>Swansea Bay). |  |  |  |
|              | The distribution of survey respondents from each LHB is equivalent to the overall adult population breakdown of Wales, according to mid year 2018 estimates (see <u>https://statswales.gov.wales/Catalogue/Population-and-Migration/Population/Estimates/Local-Health-Boards/populationestimates-by-lhb-age</u> ).   |  |  |  |
|              | A generalized linear model function was used to explore independent relationships between outcomes of interest and LHB, whilst adjusting for age and gender.   |  |  |  |
|              | Analyses were also corrected for time (i.e. week of survey). However, trends over time are not the focus of this report and are reported elsewhere.  |  |  |  |
| Findings     | Key differences are presented for each of the LHBs. Unless highlighted, differences are statistically significant at p<.05. Findings are drawn from data collected from weeks 2 to 8 of the survey, unless otherwise stated in footnotes.  |  |  |  |



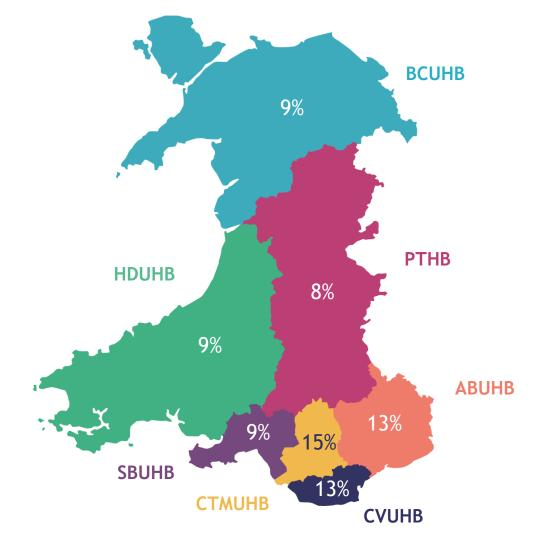
Survey sample size given for each health board and proportion of overall sample (%) in round brackets

Proportion of adult population of Wales by health board (%) in square brackets

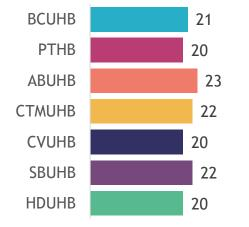




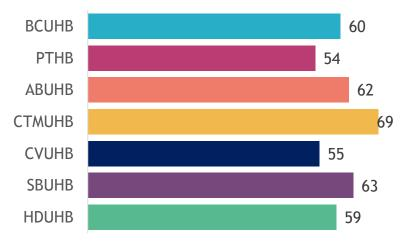
### Percentage of respondents who think they have or have had coronavirus



#### Are very worried about getting coronavirus~\* (%):



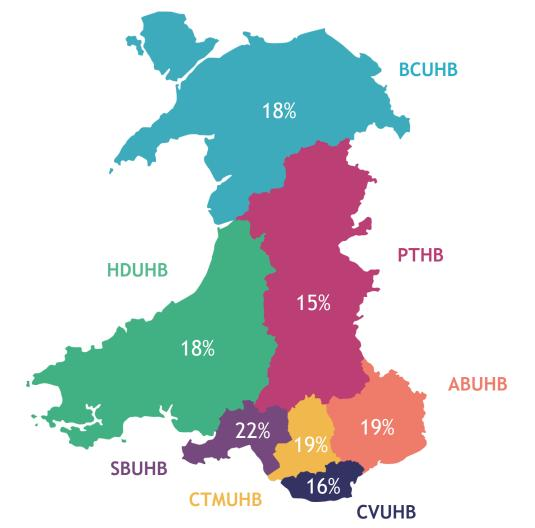
Are worrying a lot about losing someone they love to the virus (%):



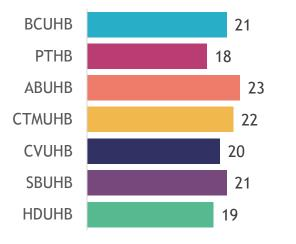
Percentages adjusted for age, gender and week.



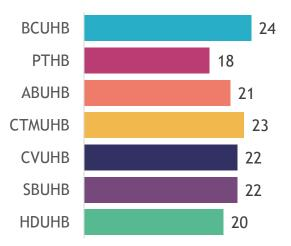
Percentage of respondents who worry a lot about their own **mental health**\*



Are feeling very anxious\* (%):



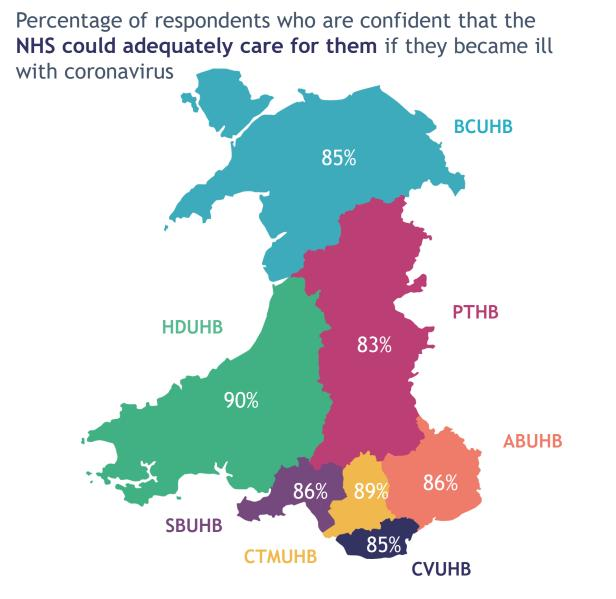
#### Are feeling isolated\* (%):



Percentages adjusted for age, gender and week.

#### \*Differences not statistically significant





Percentages adjusted for age, gender and week.

Think that Welsh Government is handling the problems caused by coronavirus well<sup>#</sup> (%):



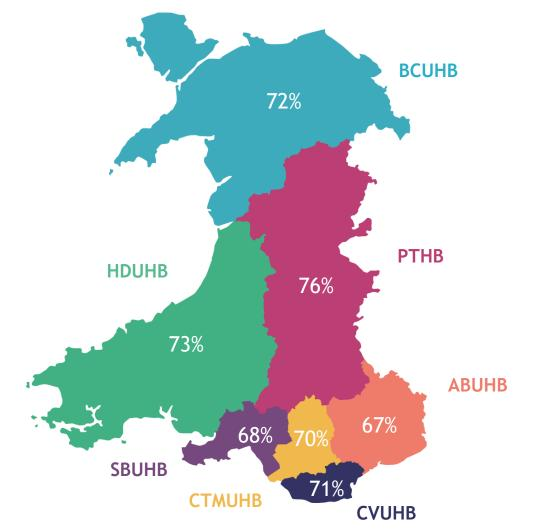
Trust the police to use their new powers to restrict people's movements sensibly (%):



<sup>#</sup>Data from weeks 6-8 of the survey only.



Percentage of respondents who think **current restrictions** to manage coronavirus are 'about right'\*



Would prefer to stay in lockdown until there is no chance of catching the virus<sup> $\#^*$ </sup> (%):



Would prefer schools to remain closed until there is no chance of catching the virus<sup> $\#^*$ </sup>(%):

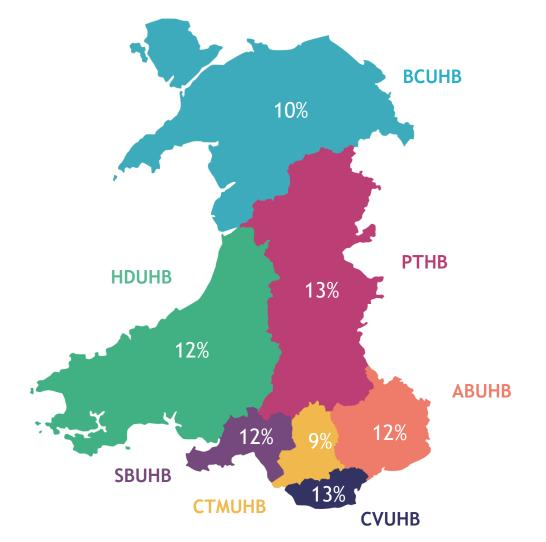


Percentages adjusted for age, gender and week.

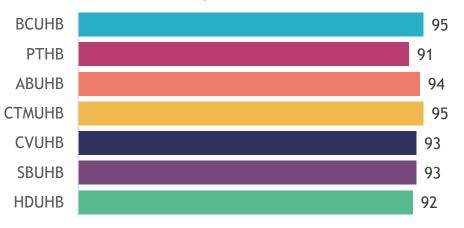
\*Differences not statistically significant; <sup>#</sup>Data from survey weeks 6-8 only.



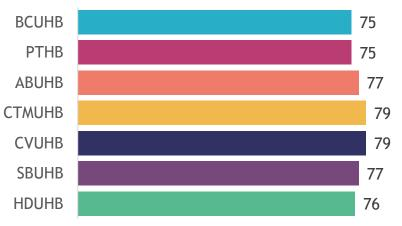
Percentage of respondents who **wear a face mask** 'most of the time' when they go out<sup>#\*</sup>



Think that people should be made to maintain social distancing when outside<sup>#\*</sup>(%):



Think that using a government tracking app that alerts you if you have been near someone that has coronavirus is acceptable<sup>#\*</sup>(%):



Percentages adjusted for age, gender and week.

\*Differences not statistically significant; <sup>#</sup>Data from survey weeks 6-8 only.



#### Enquiries

| Data and Analytics                                | <b>Regional Analyses</b> | Survey Development      |
|---|--------------------------|-------------------------|
| Professor Karen Hughes                            | Katie Hardcastle         | Professor Mark A Bellis |
| <b>Analytical support</b><br>Dr Freya Glendinning |                          |                         |

**Email** generalenquiries@wales.nhs.uk

**Tel** 02920 227744

Web phw.nhs.wales Policy and International Health, WHO Collaborating Centre on Investment for Health & Well-being

Floor 5, Public Health Wales, 2 Capital Quarter, Tyndall Street, Cardiff CF10 4BZ

### How are you doing?

For general information on how to look after yourself, your friends and family during the coronavirus restrictions visit: **phw.nhs.wales/howareyoudoing** 

